

## Why SRTS?

- Health
- Safety
- Learning
- Environment
- Community



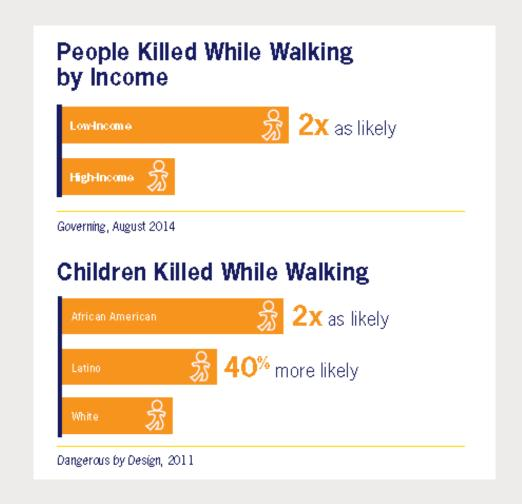
### About

- National, Statewide and local efforts
- Regional partnership (Eugene 4J, Bethel and SPS)
- 4J since 2007, Bethel since 2010,
  Springfield since 2013
- Regional coordination from P2p at LTD
- Embedded SRTS coordinators
- Funding: MPO's discretionary funds +
  ODOT Grant (3-year funding cycles) +
  Jane Higdon Foundation



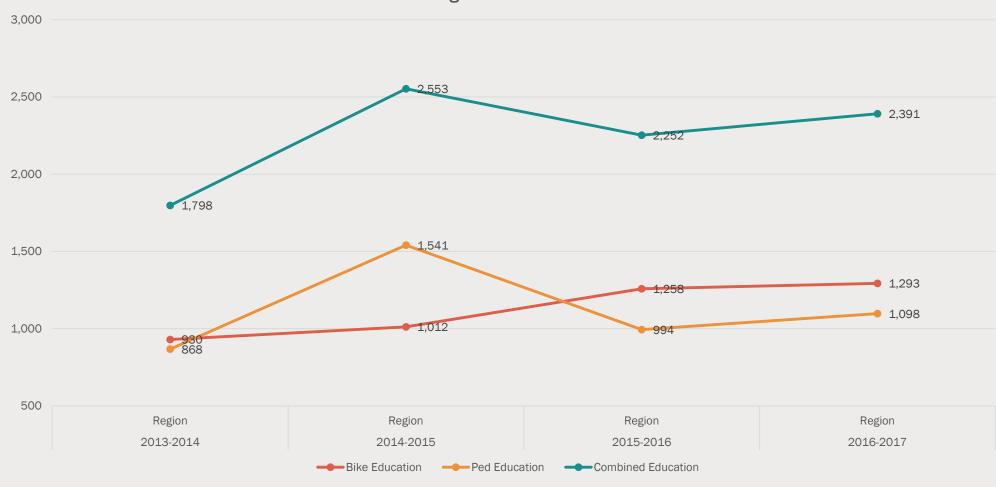
#### The five E's.

- Education
- Encouragement
- Engineering
- Enforcement
- Evaluation
- And the 6<sup>th</sup> E, Equity



## Our reach and impact



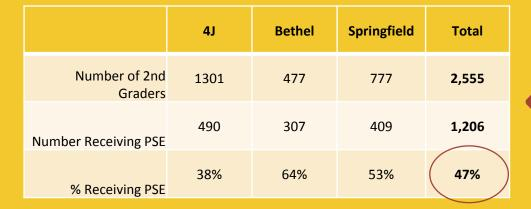


## ~50% of students.

	<b>4</b> J	Bethel	Springfield	Total
Number of 5th or 6th Graders	1,294	420	839	2,553
Number Receiving BSE	435	420	464	1,319
% Receiving BSE	34%	100%	55%	52%

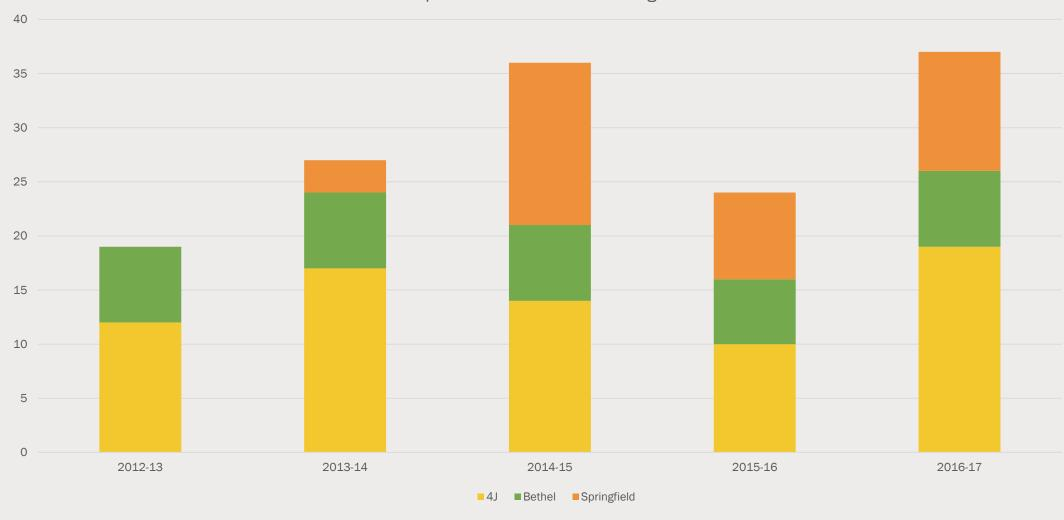
2016-17	Academic year	

**Bicycle Education** 




**Pedestrian Education** 

#### School Participation in Walk+Roll Encouragement Events



#### Where we're headed.

New Strategic Plan



#### HB 2017 SRTS Funding



# Major initiatives from strategic plan.

- Expand bike and pedestrian education
- Grow number of schools participating in Walk+Roll events
- Inventory and prioritize infrastructure deficiencies around all schools
- Create a comprehensive crossing guard program regionally
- Establish Advisory Committee





## Preparing for SRTS Infrastructure Funds

- \$10 million annually, increasing to\$15 million per year in 2023.
- Inventory of prioritized infrastructure deficiencies.
- Goal to conduct site assessments at all schools by 2019.

## SRTS Advisory Committee

#### 1st Meeting: Nov. 2017

Focus - Finalizing the 2017-2021
 Strategic Plan

#### 2nd Meeting: Feb. 2018

■ Focus - Expanding the bicycle and pedestrian education program to reach 100% of schools